

www.toa.com.hk

IP-1000 Series

IP Network Audio Management System

Com

...can be broadcasted with true digital matrix system wirelessly.

On

IP-1000 Series IP Network Audio Management System

Description

With all equipment connectable to an ordinary IP network, IP-1000 series, the true digital matrix system is expandable to any locations with network access.

The name "IP-1000" is used to highlight its extensive capacity for supporting 1000 IP address in one single system. The vast capacity and flexibility allows easy system expansion beyond conventional system coverage.

What is more, the single management & operation software allows user to make instant broadcast and scheduled announcement through one single computer work station which covers most wanted function in school application.

System Features

- No dedicated server: Any computer installed with the IP-1000S System Management Software becomes the server and also a workstation of the system. Both setting and operation can be performed in one single computer.
- Pre-record messages and real time recording provides flexibility in making announcement.
- >> Allow interfacing with fire alarm system.

- >> IP powered speaker can broadcast messages from both network and local input with priority adjustable in the software
- IP-1000AF Audio Interface Unit is compact in size and can be mounted to different surfaces with high flexibility.

Maximum System Capacity

Able to link with 1000 IP Addresses

No limitation on audio channel



IP-1000 Series System Management Software

IP-1000S



CPU	Intel Core i3-4150 or above		
Motherboard	Intel 97 series chipset or above, sound card,		
	1000Mbps network adaptor		
RAM	DDR3 4G		
Display Card	Dedicated display card with 16G or above.		
	With 2 or above video output. Provide VGA, DVI, etc.,		
	general output terminal		
Hard disk	SATA2 7200 rpm or above. 500GB or above		
Power Source	Power Source: above 300W		
OS	OS: Windows 7 / 8 /10 Professional		

IP-1000 Series Network Control Input Unit



IP-1000CI

Receive alarm signal from fire centre and trigger to broadcast warning announcement.

Specifications	IP-1000CI	
PowerSource	220 V AC, 50Hz	
Functional Unit Terminal	Alarm output terminal, alarm input terminal, power input	
	terminal, data upgrade terminal, network input terminal	
Network Protocol	TCP/IP, UDP, ARP, ICMP, IGMP Protocol	
Network Chip Rate	10/100Mbps self-adaption	
Color	Black	
Dimension	483(W) x 32(H) x 259(D) mm	
Weight	2.9 kg	
Accessories	4P connecting terminals (4pcs), 5P connecting terminals	
	(8pcs), power line (3*1.0mm2/1.5m) (1pc)	

IP-1000 Series Compact Audio Interface Unit



IP-1000AF

- >> Can be mounted to different surfaces
- Able to act as both input and output units in the network system
- >> The device can also receive messages from server and other devices for initiating broadcast.
- Support using browser to change the device setting

Specifications	IP-1000AF	
Power Source	DC 24V	
Current Consumption	Below 85mA	
Audio Input	1V rms (Max: 2V rms), unbalanced 10K Ω	
Audio Output	1V rms, unbalanced 600 Ω	
Frequency Response	LINE IN (Sampling Frequency: 22k): 20Hz -10kHz	
	LINE OUT (MP3/Sampling Frequency: 44k): 40Hz -15kHz	
Control Contact Input	Open circuit voltage: 24V DC; short circuit current: ≤5mA	
Relay		
Normally Closed Contact (NC)	Withstand voltage ≤30V DC, control current ≤500mA	
Common Contact (COM)	Withstand voltage ≤30V DC, control current ≤500mA	
Normally Open Contact (NO)	Withstand voltage ≤30V DC, control current ≤500mA	
Network I/F	10 BASE-T/100 BASE-TX, auto negotiation	
Network Protocol	UDP, ARP, ICMP, IGMP	
Operation Temperature	0°C to +40°C	
Operation Humidity	Less than 90% RH (no condensation)	
Dimension (W) x (H) x (D)	91 x42 x106 mm	
Accessory	5P terminal blocks x 1, 4P terminal blocks x1,	
	Plastic foot (10mm*3mm) x4	

IP-1000 Series Network Module



IP-100XI

>> Allow the amplifier to extent the network function

Specifications	IP-100XI	
Power Source	DC 24V	
Current Consumption	Below 85mA	
Frequency Response	LINE OUT (MP3/ sampling freqency: 44k): 40Hz -15kHz	
Amplifier Audio Signal Output	Range: 1V rms, unbalanced 600 Ω	
Amplifier Muting Control Output	High impedance, max. sink current: 10mA,	
	withstand voltage : 24V DC	
Amplifier Protection Detection Input	low level, activated, open-circuit voltage: 3.3V	
Amplifier Fault Detection Input	low level, activated, open-circuit voltage: 3.3V	
Network I/F	10 BASE-T/ 100 BASE-TX, auto negotiation	
Network Protocol	UDP, ARP, CMP, IGMP	
Operation Temperature	0°C to +40°C	
Operation Humidity	Less than 90% RH (no condensation)	
Dimension	78 (W) x 35 (H) x 81(D) mm	
Weight	0.1 kg	

IP-1000 Series Compact Amplifier



SA-130

- >>> Light weight, compact in size and high efficient design
- Able to extend network function by using the network module IP-100XI
- >> 100V override for easy interface with existing system
- >>> Ideal for simple, small application

Specifications	SA-130		
Power Supply	DC 24V (Adapter 2.09A)		
Output Power	30W (RMS), 100V (333Ω)		
Current Consumption	Rated 1.8A or below (Standby mode: 0.1A or below)		
Audio Input	Mic x1 (-60dB, Φ6.3 PHONE JACK, Phantom power ON/OFF switch and volume control)		
	AUX 1 - 2 (-10dB, Ф3.5 MINI JACK, with volume control)		
	AUX 3 (-10dB, 3 RCA JACK, with volume control)		
Audio Output	LINE OUT x1 (-10dB, 03.5 MINI JACK, Speaker output 100V)		
Priority	EXT IN > IP > MIC/AUX		
EXT IN Sensitivity	MIN. → Start broadcast when input signal is greater than 10V		
	MAX. \rightarrow Start broadcast when input signal is greater than 30V		
Signal to Noise Ratio	Above 76dB		
Total Harmonic Distortion	1% or below		
Frequency Response	50Hz - 15k Hz (±3dB)		
IP-100XI Module	RJ45 connector (Power supply is supplied internally by SA-130) (Optional)		
LED Indicator	Main Power Supply		
On/ Off Switch	Main Power Supply		
Operating Temperature	0°C - 40°C		
Operating Humidity	10 - 90%		
Finish	Black paint, aluminum panel		
Dimensions	210(W)*44(H)*152(D)mm		
Weight	1.4kg		
Accessories	User Manual x1, European Terminal 2P x1, Adapter x1, Power Cord x1, Fittings x2, Screw x4		

IP-1000 Series Compact Amplifier



Can be placed on desktop, wall-mounted or rack-mounted occupying 1 unit space

input and output terminals use removable plug which allow easy wire connection


AX-0120/0240

- >> Light weight, compact and high efficient design
- Able to extent network function by applying the amplifier network module IP-100XI
- >> Has protection circuit that protects the amplifier from short circuit, overload or abnormal temperature rise by breaking the external connection
- Protection output circuit allows operators to monitor the equipment status easily
- >> Uses balanced connection input

*0 dB = 1V

Specifications	AX-0120			
Power Source	220 V AC, 50Hz			
Amplification System	Class D			
Power Consumption	40W (According to EN62368-1 Standard)	61W (According to EN62368-1 Standard)		
	152W (rated output)	296W(rated output)		
Audio Input	MIC IN: -60dB* 2.2kΩ, electronically-	MIC IN: -60dB* 2.2k \Omega, electronically-balanced, removable terminal block (3 pins)		
	LINE IN: -10dB* 2.2k Ω , electronically-balanced, removable terminal block (3 pins)			
Audio Output	SPEAKER OUT: 120W (100V/ 83 Ω), removable terminal block (4P)	SPEAKER OUT: 240W (100V/ 42 Ω), removable terminal block (4P)		
	LINE OUT: 0dB*, 10k Ω, electronically-balanced, removable terminal block(3P)			
Fault Output	Octocopter output, puncture: DC 35V, control current: below 50mA, removable terminal block (3 pins)			
Frequency Response	50Hz - 20kHz ±3dB (Line)			
Total Harmonic Distortion	1% (LINE:1kHz,1/3 rated output, with audio filter: audio precision AUX-0025 and LPF 20kHz filter)			
S/N Ratio	MIC: Above 60dB (by audio filter: audio precision AUX-0025 and A-weighted)			
	LINE: Above 80dB (by audio filter: audio precision AUX-0025 and A-weighted)			
Control	MIC gain control, LINE gain control			
Indicator	Power LED (green) x 1, Signal LED (green) x 1, Peak LED (red) x 1, Protect output LED (red) x 1			
Cooling	Forced air cooling			
Operation Temperature	-10°C to +40°C			
Operation Humidity	Below 90% RH (no condensation)			
Finish	Surface-treated steel plate, black, paint			
Dimensions (W x H x D)	210 x 50 x 290 mm			
Weight	2.16 kg 2.41kg			
Accessories	Removable terminal block(3 pins) x 4 ; removable terminal block(4 pins) x 1 ; M3x4 screws for mounting brackets x 12			
Option	Rack mount bracket MB-15B-BK, MB-15B-J, MB-15B, YA-706, IP-100XI			

IP-1000 Series IP Remote Microphone



IP-101RM

- >> Network Touchscreen Control
- >>> Trigger paging, message playback
- Monitoring function
- >> Intercom function with other IP-101RM

Specifications	IP-101RM		
Power Supply	DC 24V / 1A		
Power Consumption	≤20W		
Graphic Display	7.0 inch touch screen, resolution 800 x 480 pixels		
Audio Input	1 Vrms, unbalance, $10k\Omega$		
Audio Output	Unbalance, output power 10mW, 32_Ω		
Monitor Speaker	8Ω/3W		
Frequency Response	20Hz - 16kHz		
Signal to Noise Ratio	Above 90dB		
Network I/F	10BASE-T/100BASE-TX, auto-negotiation		
Network Protocol	ARP, UDP, TCP/IP, ICMP, IGMP, SIP		
Operating Temperature	0°C - 40°C		
Operating Humidity	Less than 90% RH (no condensation)		
Dimensions	254(W)*32.5(H)*134(D)mm		
Accessories	Adapter(DC24V/1A) x1,		
	Terminal (3.5 - 5P) x1,		
	Microphone Pole (IM-320) x1		

IP-1000 Series IP-Remote Microphone



- RM-110: Extension unit with 10 keys with similar functions as IP-100RM remote microphone.
- >> Up to 9 sets of RM-110 connected can be linked. Expandable to up to 105 function keys.

IP-100RM / RM-110

- >> IR-100RM is a network remote microphone. It can be used for general broadcast and emergency broadcast.
- >> The microphone can received messages from server or other devices. It can also distribute these messages to selected zone or all zones.
- Status LED next to every button allows operator to acquire status of each zone and other operation status at one glimpse.
- >> Can support Max. 1000 zoning

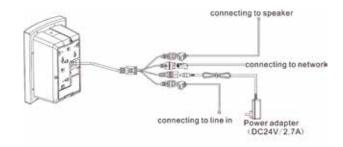
		*0 dB = 1\
Specifications	IP-100RM	RM-110
Power Source	DC24V	-
Current Consumption	Below 200mA (single IP-100RM), below 500mA (connected with 9 pieces of RM-110)	Less than 20mA (IP-100RM DC power input)
Audio Input	1V rms (Max: 2V rms), 10k Ω electronically balanced gooseneck microphone	-
Audio Output	1V rms, unbalance 600 Ω or unbalanced, 11.25mW, 32 Ω	-
Frequency Response		
LINE IN	(Sampling rate: 22k), 20Hz -10kHz	-
LINE OUT (Network broadcast)	(MP3 / sampling rate: 44k), 40Hz - 20kHz	-
SPEAKER OUT(Network broadcast)	(MP3/ sampling rate: 44k), 20Hz - 20kHz	-
Control Input	Optic coupler shortage input, open voltage DC 5V, maximum shortage current ≤5mA	-
Built-in Monitor Speaker	Maximum output 1W	-
Volume control	Microphone volume control, monitor speaker volume control	-
Number of Function Keys	15 on single equipment. Expandable to 105 with 9 sets of RM-210 connected.	10
Maximum Zoning Support	1000	-
Network I/F	10 BASE-T / 100 BASE-TX Auto Negotiation	-
Network Protocol	UDP, ARP, ICMP, HTTP, IGMP	-
Operation Temperature	0°C to +40°C	0 °C to +40°C
Operation Humidity	Less than 90% RH (no condensation)	Less than 90% RH (no condensation)
Finish	ABS resin, bluish gray	ABS resin, bluish gray (PANTONE 538 or equivalen
Dimensions (W x H x D)	190 x 76.5 x 215 mm (not included the gooseneck microphone)	110 x 76.5 x 215 mm
Weight	0.8kg	0.34kg
Accessory	-	Connection cable x1, Joint bracket A x2, Joint
		bracket B x1, Screw for Joint bracket x12

IP-1000 Series IP-Powered Speaker



BS-P678IP1/E / BS-P1030BIP1/WIP1 / TZ-P406BIP1/WIP1


- Can override and incorporate with local PA system without affect the central broadcast.
- Local line input of IP powered speaker allow the speaker to broadcast messages from both network and local input with different priorities, ideal for classroom application.



- With built-in amplifier, allow the speaker to chain with one more ordinary speaker to provide larger coverage
- Allow easy system expansion without difficult wiring and installation work.
- >> 3 model of IP-powered speakers fulfil different usage.

Specifications	BS-P678IP1	BS-P678E		TZ-P406BIP1/WIP1
Speaker Unit	6"(16cm) double	cone type	5"(12cm)dynamic cone-type, dome tweeter	4"(10cm) doubt cone type ×4, waterproof IP-65
Power Source	DC 24V / 1A	-	DC-24V / 2.7A	DC24 / 2.7A
Power Consumption	1.85 W	-	(Static Power): 1.85W	1.85 W
Impedance	80 10	N	8Ω 30W	4Ω 40W
Sensitivity	94 dB		90dB (1W, 1m)	92 dB (1W, 1m)
Frequency Response			80Hz - 20kHz	150Hz -13kHz
Input Terminal	European stand	ard 2 pins	European standard 2 pins	European standard 2 Pins
Network Input	1V rms (Max: 2V rms), unbalanced 10k Ω	-	1Vrms (Max: 2Vrrms), Unbalanced, 10k Ω	1Vrms (Max:2Vrms), Unbalanced, 10k Ω
Network I/F	10 BASE-T/100BASE-TX, Auto negotiation	-	10BASE-T/100BASE,Auto Negotiation	10BASE-T/100BASE-TX, Auto Negotiation
Network Protocol	UDP, ARP, HTTP, ICMP, IGMP	-	UDP, ARP, HTTP, ICMP, IGMP	UDP, ARP, HTTP, ICMP, IGMP
Operation Temperature	-20°C~+40°C		0°C to +40°C	-20°C to +40°C
Operation Humidity	Below 90% RH (no condensation)		Below 90% RH (no condensation)	Below 90% RH (no condensation)
Finish	Cainet: Particle board, off-white Grille: Surface-treated steel plate net, off-white		Enclosure: ABS resin, black / white color	Enclosure: HIPS, black/white paint
				Punched Net: Surface-tread steel plate, black/white paint
				Speaker Bracket: Aluminium die-cast, black paint
Dimensions	250 (W) × 190 (H) >	< 110 (D) mm	196 (W) x 290 (H) x 150 (D) mm	135 (W) x 498 (H) x 128 (D) mm
Accessory	Speaker mounting screw M4*35 x2,	-	Bracket x1, Bracket mounting screw x2,	Speaker bracket x1, Joint bracket x1, Wall bracket x1,
	2P terminal blocks x2		Bracket mounting washer x2, 2P terminal	Fixing bolt M5*60 x1, Hexagon bolt M6*12 (with plain
			blocks x2	washer and spring washer) x2, Hexagon M8*15 x1,
				2P terminal block x2

IP-1000 Series IP PoE Speaker

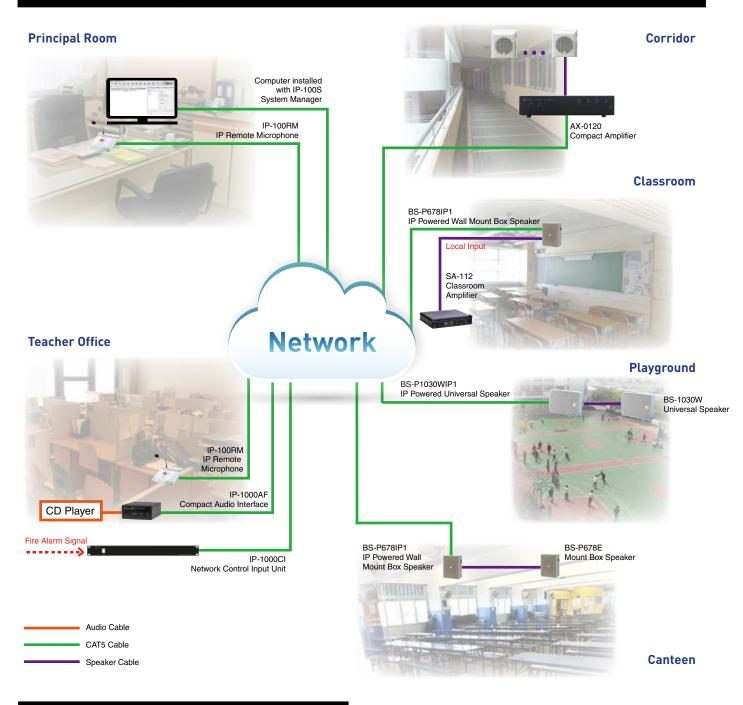


BS-PE678IP1 / PC-PE1868IP1 / SC-PE630IP1

- Quick installation with power over Ethernet
- Different product options satisfying indoor & outdoor application.
- Flexible system expansion where network connection is available

Specifications			
Speaker Unit	6" (16cm) double cone type	5" (12cm) cone type	-
Power Source	DC 24V	/1A or PoE	DA 24V/2.7A or PoE
Standby Power Consumption		Less tham 5W	
Rated Output Consumption (DC Supply)	2	*7W	28W/8Ω
Rated Output Consumption (PoE Supply)	2	*7W	15W/8Ω
Sensitivity (1m/ 1W)	94dB	90dB	113dB
Frequency Response	100 - 18,000 Hz		300 - 18,000 Hz
Dust/ Water Protection	-		IP65
Network I/F	10BASE-T/100BASE-TX, auto-negotiation		
Network Protocol	UDP, ARP, ICMP, HTTP, IGMP		
Operation Temperature	-20°C to +50°C		
Operation Humidity	Less than 90% RH (no condensation)		-
Finish	Baffle: HIPS resin, off-white	Baffle: ABS resin, off-white	Horn flare: Aluminum, off-white
	Cabinet: Particle board, off-white	Grille: Steel net, off-white (RAL 9010 or	Reflector horn & rear cover: ABS resin, off-white
	Grille: Surface-treated steel plate, off-white	equivalent color), paint	Bracket, screws and bolts: Stainless steel
Dimensions	250(W) x 190(H) x 110(D) mm	Φ180 x11(exposed section) + 110(D)mm	285(W) x 227(H) x 277(D) mm
Accessory	Speaker mounting screw M4*35 x2,	Mounting brackets x1	4P terminal block x1
	4P terminal block x1	4P terminal block x1	

IP-1000 Series Typical Solution: School




Advantages

IP-1000S System Management Software turning ordinary computers in principal room, office and reception into work station allows increasing the number of control point without extra cost and space.

Flexibility does not only come from network connection but also different level of integration with existing conventional equipment.

- IP-1000AF provide means for existing amplifier to go network by converting analogue signals in and out the network.
- IP module, AX series and DA-502H digital amplifier connects existing speakers to network by providing output power from 120W to 500W to meet different requirement.
- IP-speaker not only provide flexibility in installation but also usage by having local input to integrate with local equipment like classroom amplifiers or wireless microphone.





TOA (Hong Kong) Limited

www.toa.com.hk

Specifications are subject to change without notice. Printed in Hong Kong